
Bonjour, Hola, Hallo, Hello. MUSE NX

Cardiac information management with a friendlier EMR integration





Say Hello to MUSE NX*

Building on 50 years of ECG innovation, the MUSE™ NX Cardiology Information System elevates connectivity and privacy to complement the high clinical standards our customers have long valued.



Physicians Facilitates decisions

Facilitates decision-making through trusted algorithms and clinical tools that help you:

- Read ECGs and review prior exams.
- Access ECG's through any connected device anywhere, anytime.
- Predict, detect, interpret and manage cardiac disease.

IT professionals


Discover an IT-friendly solution that makes it easy to:

- Integrate with existing EMRs to transmit ECG information and make it accessible practically anywhere.
- Guard data as it travels throughout the facility.
- Authentication measures to control viewer access.

Say hello to easy integration

Enjoy new capabilities and a user interface that help bridge the gap between vendors, modalities, clinics, hospitals, care areas and the entire enterprise.

- Import and view any study type from any vendor.
- Reference the patient's complete cardiac record.
- View studies anywhere across the hospital IT network.
- Manage and maintain MUSE NX with ease.
- Improve efficiencies in your facility with MUSE™ ECG insights.



Say hello to enhanced security

It's a balancing act to implement the most advanced clinical tools and connectivity for physicians while keeping patient data protected. Fortunately, with MUSE NX, you can be confident that cardiac data will be guarded.

Defense in Depth

Multiple layers of protective features integrate easily with existing security infrastructures to help:

- Address HIPPA and GDPR compliance requirements.
- Track who is making changes to patient data and when.
- Manage user access and profiles with LDAP directory services.
- Keep out-of-network users from breaking in, thanks to encryption and institutional patching policies.



Say hello to clinical tools you trust

MUSE NX brings respected diagnostic power to the cardiac conversation and delivers these advantages to clinicians of all experience levels.

Tap into tools that have been peer tested.

No other cardiac management system can boast the power of GE's 12SL™ algorithms and measurements validated against thousands of records and hundreds of peer-reviewed studies.¹

Launch from the EMR with a single click.

MUSE NX eliminates a common workflow holdup — leaving one tool to work in another.

Compare current and previous ECG records on one screen.

MUSE NX gives caregivers complete access to a patient's cardiology record through a single access point.

I can...

- ... view complete ambulatory reports remotely.
- ... access more than just resting ECGs.
- ... begin analyzing a patients ECG while they are still in transit.
- ... improve my department performance using advanced analytics.

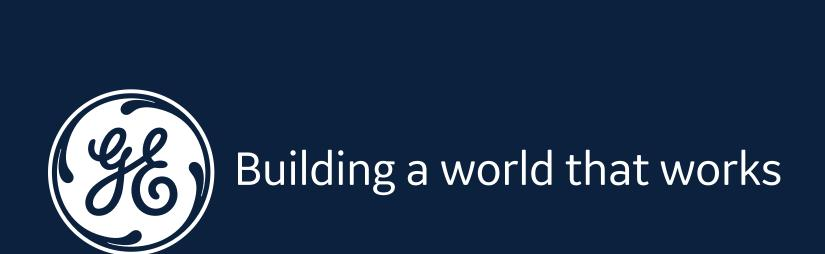


Connected. Protected. Respected. MUSE NX

When you say hello to MUSE NX, you're welcoming an improved cardiovascular care process.

Easy integration, enhanced security protections and fast update deployment will appeal to your IT team. Cardiologists, physicians and other clinicians will appreciate its simplified and broadened user access, which supports fast and accurate diagnoses. Administrators will appreciate how it helps them run the cardiac department more efficiently.





GE Healthcare is a leading global medical technology and digital solutions innovator. GE Healthcare enables clinicians to make faster, more informed decisions through intelligent devices, data analytics, applications and services, supported by its Edison intelligence platform. With over 100 years of healthcare industry experience and around 50,000 employees globally, the company operates at the center of an ecosystem working toward precision health, digitizing healthcare, helping drive productivity and improve outcomes for patients, providers, health systems and researchers around the world. Follow us on Facebook, LinkedIn, Twitter and Insights, or visit our website www.gehealthcare.com for more information.

©2022 General Electric Company – All rights reserved.

General Electric Company reserves the right to make changes in specifications and features shown herein, or discontinue the product described at any time without notice or obligation. This does not constitute a representation or warranty or documentation regarding the product or service featured. The results expressed in this document may not be applicable to a particular site or installation and individual results may vary. This document and its contents are provided to you for informational purposes only and do not constitute a representation, warranty or performance guarantee from GE Healthcare.

GE, the GE Monogram, 12SL and MUSE are trademarks of General Electric Company.

GE Healthcare, a division of General Electric Company.

^{*}The content of this brochure represents the R2 version MUSE NX.

^{1.} Marquette 12SL ECG Analysis Program Physician's Guide DOC 2056246-002C